

Prince William County Government Board of County Supervisors



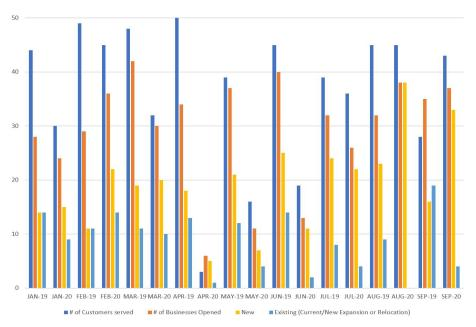
Commercial Development Committee October 21, 2020

Wade A. Hugh
Development Services

Small Business Project Management Program

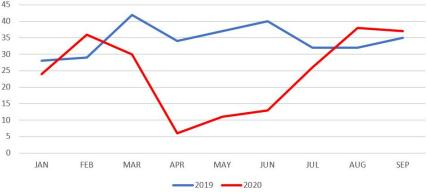


Performance Measures



- 101 businesses opened in 3rd Quarter 2020
- COVID-19 impacted April, May, June numbers
- Performance Measures returning to 2019 levels
- Over 600 customers open for business to-date
- One small business opens per day, on average

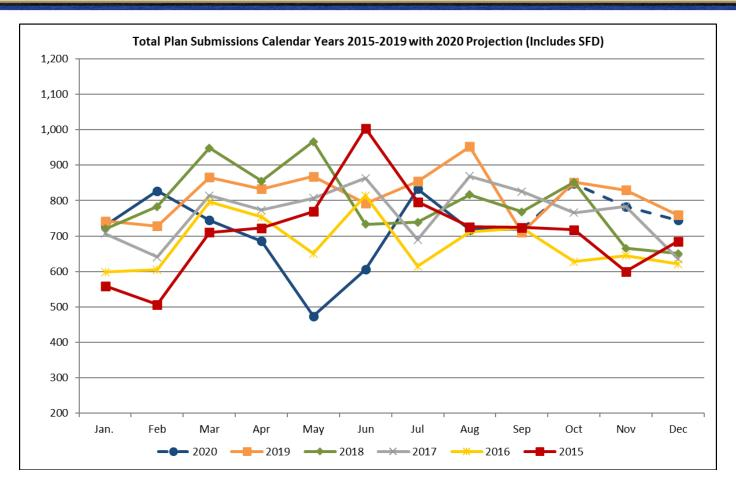
Number of Businesses Opened





Building Plan Submissions





2020 - Projected	<u>2019</u>	<u>2018</u>	2017	2016	<u>2015</u>
8,715	9,786	9,497	9,175	8,162	8,521

Note: CY20 assumes no growth over CY19.

|3|



Building Plan Review

First Quarter (Jul-Sept)

	FY18	FY19	FY20	FY21
◆ New Structures (target 4.5 weeks)				
Number of plans	17	2	15	11
> Average weeks for first review	3.6	4.4	3.3	3.4
◆ Tenant Layout (target 2.3 weeks)				
Number of plans	40	56	46	39
> Average weeks for first review	1.8	2.0	1.8	1.8





Commercial New Structures

First Quarter (Jul-Sept)		Total	Plans	
	FV18	FV10	FV20	

	FY18	FY19	FY20	FY21
Number of approved plans	12*	11/9**	8	11
◆ Average reviews to approval	2.8	4.18/3.3	2.1	2.8
Average days to approval				
County time	71	68/50	45	59
Applicant time/OutsideAgencies time	62	161/90	47	95

Total Dlang

Total Plans = include major and minor plans. (minor plans: canopy, dumpster enclosure, kiosk, flag pole, etc.)

|5|

^{*}One special inspections project took 364 days to be ready for permit. Excluded county time 41 and applicant time 51.

^{**}Excludes two projects, one with 9 reviews and one with 7 reviews.



Commercial New Structures

First Quarter (Jul-Sept)

Major Plans

	FY18	FY19	FY20	FY21
Number of approved plans	8*	6/4**	3	4
◆ Average reviews to approval	3.1	5.0/3.5	2.7	3.3
Average days to approval				
County time	96	86/54	72	82
Applicant time/OutsideAgencies time	89	209/73	70	71

Major Plans = New Construction (projects that bring in revenue).

Excludes the following plans: targeted plans, apartments and apartment-related, condos and condo-related, public schools, churches and other minor projects.

^{*}One special inspections project took 364 days to be ready for permit. Excluded county time 53 and applicant time 77.

^{**}Excludes two projects, one with 9 reviews and one with 7 reviews.



Tenant Layout

First Quarter (Jul-Sept)

	FY18	FY19	FY20	FY21
Number of approved plans	40	55	51	35
◆ Average reviews to approval	2.4	2.5	2.3	2.7
◆ Average days to approval				
County time	21	23	21	34
Applicant time/OutsideAgencies time	37	32	45	64

Total Plans





Tenant Layout

First Quarter (Jul-Sept) Excluding Expedited and Targeted Plans

	FY18	FY19	FY20	FY21
Number of approved plans	36	53	46	33
Average reviews to approval	2.4	2.5	2.3	2.6
Average days to approval				
County time	21	23	26	34
Applicant time/OutsideAgencies time	40	32	51	65
% of plans targeted & expedited	10%	4%	10%	6%





Site Plans

First Quarter (Jul-Sept)

	FY18	FY19	FY20	FY21
Number of approved plans	7	11	16	20
 Average reviews to approval 	3.1	3.6	3.44	3.75
Average days to approval				
County time	43	68	62	72
Applicant time/OutsideAgencies time	140	172	240	341





Permits Issued

First Quarter (Jul-Sept)

	FY18	FY19	FY20	FY21
◆ Site permits issued*	42	42	48	42
◆ Building permits issued – NS	33	37	15	12
◆ Building permits issued – TLO	134	181	164	136

^{*}Prior year reports included all site permits issued. Effective FY19, only the "site plan" related permits will be shown.



Occupancy Permits Issued

First Quarter (Jul-Sept)

	FY18	FY19	FY20	FY21
◆ Occupancy permits issued – NS	19	17	9	12
◆ Occupancy permits issued – TLO	39	52	44	41
◆ OP issued – Change of Tenant	24	19	34	26
♦ Building – New Residential	395	256	341	352
◆ Occupancy – New Residential	369	342	319	383

|11|

Questions



